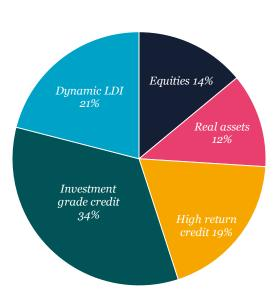


+ CP powering possibility

Strategic portfolio

Our strategic portfolio highlights the latest ideas from LCP's investment strategy and research teams and how these ideas can be brought together to construct an efficient asset portfolio.



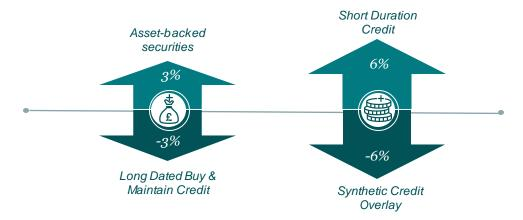
Expected return:	Gilts + 2.0% pa
Liability hedge ratio:	100% of assets
Unhedged currency exposure:	25% of assets

¹Assets all held w ithin a single bespoke fund and used to support the hedging exposures.

Expected return based on LCP's latest asset class assumptions, w hich are available upon request.

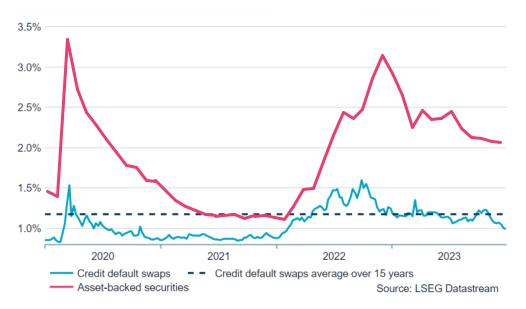
Portfolio	%
Equities	14
Synthetic equity protection ¹	10
Low carbon global equities	2
Emerging market equities	2
Real assets	12
Unlisted infrastructure	3
Listedinfrastructure	5
Listed global property	4
High return credit	19
Opportunistic credit	8
Private credit	5
Infrastructure debt	3
Emerging market debt	3
Investment grade credit	34
Enhanced ESG long dated buy & maintain credit ¹	3
Asset-backed securities ¹	13
Net-zero transition short duration credit	6
Synthetic credit overlay ¹	12
Dynamic LDI ¹	21
The yield rise to exhaustion that the LDI portfolio can withstand is 6.5% (taking account of other assets within collateral waterfall).	

Changes over the quarter



Credit Default Swap spreads are lower than their long-term average while assetbacked securities still offer attractive spreads

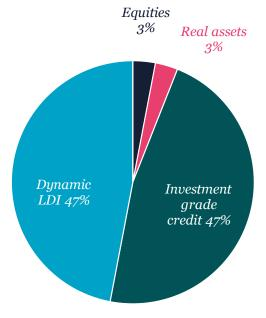
10-year credit default swaps have recently rallied and are now more expensive versus history. Physical shorter dated credit provides a higher spread, with significantly less spread duration. Asset-backed securities still offer good entry pricing with high yields.





Low-dependency strategic portfolio

Our low-dependencyportfolio is appropriate for well-funded and/or significantly mature schemes and has also been designed to provide flexibility to take advantage of insurance opportunities. This portfolio is designed to be consistent with the low dependency investment allocation, and in particular "Fast Track", as outlined in TPR's draft new funding code.



Expected return: Gilts + 1.0% pa

Liability hedge ratio: 100% of assets

Minimal unhedged currency exposure

Portfolio	%
Equities	3
Low carbon global equities	3
Real assets	3
Listed infrastructure	3
Investment grade credit	47
Enhanced ESG long dated buy & maintain credit	26
Asset-backed securities ¹	15
Net-zero transition short duration credit	6
Dynamic LDI ¹ The yield rise to exhaustion that the I portfolio can withstand is c.9%.	47 LDI

¹Assets that are held w ithin a single bespoke fund and used to support the hedging exposures.



What's on the horizon for DB trustees in 2024?:

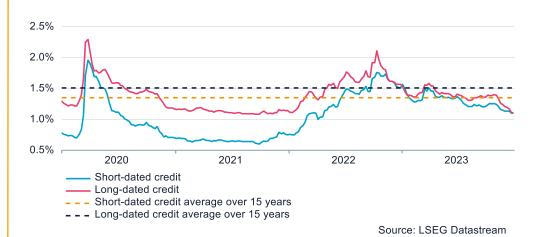
This <u>blog</u> by Laura Amin looks at whether it is a time for a rethink on strategy for DB pension schemes and what Trustees should be prioritising for 2024.

Changes over the quarter

We have switched 6% of the allocation from long dated credit into short duration credit.

On a relative basis, shorter dated credit appears more attractive than longer-dated credit

Given the current political uncertainties, we prefer shorter-dated credit for its defensive qualities, offering additional protection against potential spread volatility. In addition, we think it's more attractively priced relative to historical spreads than longer-dated credit – and therefore, has a more attractive entry point.



Source: Refinitiv. ICE BoA Sterling non-gilt indices used. Curves created by interpolating underlying index OAS and duration data. Data as at 29 January 2024.

Ask your consultant

- Should we be reviewing our credit portfolio in light of the lower credit spreads?
 How should we be positioned between longer vs shorter dated credit and ABS vs corporate bonds? Should we be dynamic and set triggers should credit spreads revert?
- How could geopolitical uncertainty affect the Scheme's portfolio? Is now the time to be fearful or greedy?
- Should I consider lowering my allocation to equities, or adding protection, markets are at or near **all-time highs**?
- What is our **end-game** and how do we consider the full range of options? How does choice of end-game influence our asset allocation and hedging approach?



At LCP, our experts help to power possibility by navigating you through complexity to make decisions that matter to your business and to our wider society. We are powered by our desire to solve important problems to create a brighter future. We have market leading capabilities across pensions and financial services, energy, health and analytics.

Lane Clark & Peacock LLP London, UK Tel: +44 (0)20 7439 2266 enquiries@lcp.uk.com Lane Clark & Peacock LLP Winchester, UK Tel: +44 (0)1962 870060 enquiries@lcp.uk.com

Lane Clark & Peacock Ireland Limited Dublin, Ireland Tel: +353 (0) 1 614 43 93 enquiries@lcpireland.uk.com

All rights to this document are reserved to Lane Clark & Peacock LLP ("LCP"). This document may be reproduced in whole or in part, provided prominent acknowledgement of the source is given. We accept no liability to any one to whom this document has been provided (with or without our consent). Lane Clark & Peacock LLP is a limited liability partnership registered in England and Wales with registered number OC301436. LCP is a registered trademark in the UK (Regd. TM No 2315442) and in the EU (Regd. TM No 002935583). All partners are members of Lane Clark & Peacock LLP. A list of members' names is available for inspection at 95 Wigmore Street, London W1U 1DQ, the firm's principal place of business and registered office. Lane Clark & Peacock LLP is authorised and regulated by the Financial Conduct Authority and is licensed by the Institute and Faculty of Actuaries for a range of investment business activities.