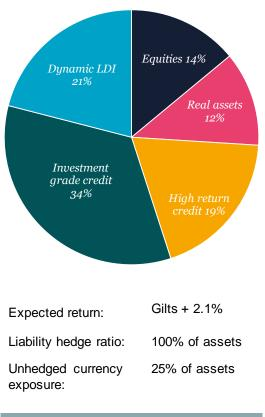


Update on the LCP strategic portfolios October 2023

## + LCP powering possibility

# Strategic portfolio

Our strategic portfolio highlights the latest ideas from LCP's investment strategy and research teams and how these ideas can be brought together to construct an efficient asset portfolio.



Portfolio	%
Investment grade credit	34
Enhanced ESG long dated buy & maintain credit <sup>1</sup>	6
Asset-backed securities <sup>1</sup>	10
Synthetic credit overlay <sup>1</sup>	18

Portfolio	%
Equities	14
Synthetic equity protection <sup>1</sup>	10
Low carbon global equities	2
Emerging market equities	2
Real assets	12
Unlisted infrastructure	3
Listed infrastructure	5
Listed global property	4
High return credit	19
Opportunistic credit	8
Private credit	5
Infrastructure debt	3
Emergingmarketdebt	3
Dynamic LDI <sup>1</sup>	21
The yield rise to exhaustion that the LDI portfolio can withstand is c.4%. Taking into account the other assets within the collateral waterfall, such as asset- backed securities and corporate bonds, we estimate the overall strategy can	
gy can	

withstand a yield rise to exhaustion of c.

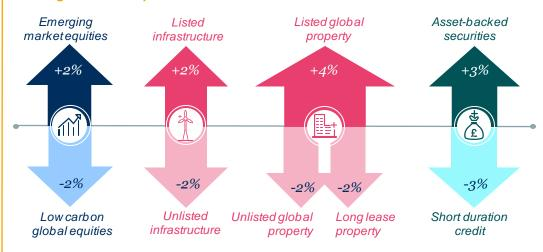
<sup>1</sup>Assets all held within a single bespoke fund and

used to support the hedging exposures. Expected return based on LCP's latest asset class

assumptions and are available upon request.

5.5%.

Changes over the quarter



#### Cumulative growth of listed and unlisted global property funds

Over the past 18 month listed property has fallen in value by 18%, in comparison unlisted property has fallen by 2%.

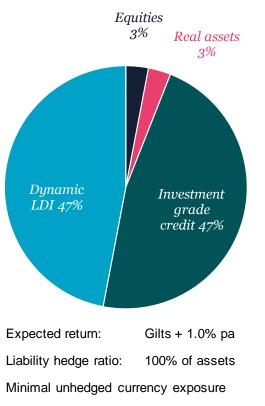


Source<sup>:</sup> Bloomberg, Invesco. Listed Property is the FTSE EPRA/NAREIT Developed Index and Unlisted Property is the Invesco Global Direct Real Estate Fund



# Low-dependency strategic portfolio

Our low-dependencyportfolio is appropriate for well-funded and/or significantly mature schemes and has also been designed to provide flexibility to take advantage of insurance opportunities. This portfolio is designed to be consistent with the low dependency investment allocation, and in particular "Fast Track", as outlined in TPR's draft new funding code.





Portfolio Equities 3 Low carbon global equities 3 Real assets 3 3 Listed infrastructure Investment grade credit 47 Enhanced ESG long dated buy & 32 maintain credit<sup>1</sup> Asset-backed securities 15 Dynamic LDI<sup>1</sup> 47 The yield rise to exhaustion that the LDI portfolio can withstand is c.9%.

Taking into account the other assets within the collateral waterfall, such as assetbacked securities and corporate bonds, Given our use of very low leverage, our strategy can withstand very large yield rises up to exhaustion.

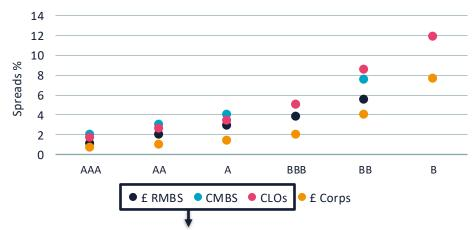
<sup>1</sup>Assets that are held within a single bespoke fund and used to support the hedging exposures.

**Inaugural investment conference:** The economic and political shocks seem to get more frequent and more severe, but as an industry we take very little time to step back and challenge the status quo to see if there's a better way. At our inaugural investment conference, we did just that. <u>Here</u>, we share some of our highlights from the day.

#### **Changes over the quarter**

We have switched 5% of the allocation from short duration credit into asset backed securities.

Asset-backed securities offer meaningfully higher spreads than equivalently rated corporate bonds



Assets included in typical asset-backed security mandates

RMBS = Residential mortgage-backed securities, CMBS = Commercial mortgage-backed securities, CLOs = Collateralised loan obligations

Source: TwentyFour, ICE BofA Indices, Citi Velocity, Morgan Stanley

### Ask your consultant

- Has the rise in interest rates over the last 18 months made any asset classes more or less attractive?
- Should I consider an allocation to asset backed securities?
- Are there alternative asset classes to equities that can still deliver the returns I need whilst allowing me to diversify away from equities?
- Should I consider reducing myallocation to unlisted real assets in favour of listed alternatives?
- How close am I to an insurance transaction and, if I'm in a position to consider a transaction, how should I position myportfolio to prepare for this?



At LCP, our experts help to power possibility by navigating you through complexity to make decisions that matter to your business and to our wider society. We are powered by our desire to solve important problems to create a brighter future. We have market leading capabilities across pensions and financial services, energy, health and analytics.

Lane Clark & Peacock LLP London, UK Tel: +44 (0)20 7439 2266 enquiries@lcp.uk.com Lane Clark & Peacock LLP Winchester, UK Tel: +44 (0)1962 870060 enquiries@lcp.uk.com Lane Clark & Peacock Ireland Limited Dublin, Ireland Tel: +353 (0) 1 614 43 93 enquiries@lcpireland.uk.com

All rights to this document are reserved to Lane Clark & Peacock LLP ("LCP"). This document may be reproduced in whole or in part, provided prominent acknowledgement of the source is given. We accept no liability to any one to whom this document has been provided (with or without our consent). Lane Clark & Peacock LLP is a limited liability partnership registered in England and Wales with registered number OC301436. LCP is a registered trademark in the UK (Regd. TM No 2315442) and in the EU (Regd. TM No 002935583). All partners are members of Lane Clark & Peacock LLP. A list of members' names is available for inspection at 95 Wigmore Street, London W1U 1DQ, the firm's principal place of business and registered office. Lane Clark & Peacock LLP is authorised and regulated by the Financial Conduct Authority and is licensed by the Institute and Faculty of Actuaries for a range of investment business activities.

© Lane Clark & Peacock LLP 2023